

The Nero NE2 uses next-generation "chip on board" technology to delivery powerful illumination and high-energy efficiency. The LED's are an excellent light source for swimming pools, given the very high lumen density and wider light distribution angles, illuminating the pool completely. This wider fill of light improves both safety and aesthetics. Available to order with either 0° or 15° tilt.

Performance

Static White & Color ¹	Lumen Output (Im)	Efficacy (Im/W)	Peak Intensity (cd)
3,000 K (80 CRI)	1,080	76	2,000
4,000 K (80 CRI)	1,080	76	2,000

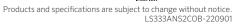
 $^{^{\}rm 1}$ Lumen output values are based on a 15 W luminaire with 40° lens.

Beam Angles	40°, 60°, 65° x 45°, 75° x 75°











Electrical

Power Consumption	15 W	
Lifetime	>60,000 hrs (B10, L70, TM21)	
Input Voltage	Low Voltage 30 Vdc	
Underwater Cable ¹	Supplied with 2 x 18 AWG (0.85 mm 2) for single color non-dimmable or 4 x 18 AWG (0.85 mm 2) for single color dimming.	

 $^{^{\}rm 1}\,\mbox{For custom}$ lengths contact Lumascape as cable cannot be field installed.

Control

Protocols ¹	PWM
PWM Frequency	Flicker-free dimming to 0.1%
Systems	Range of third-party controllers

 $^{^1} Some\ protocols\ require\ additional\ hardware.\ For\ more\ information\ and\ other\ available\ protocols\ contact\ Lumascape.$

Physical

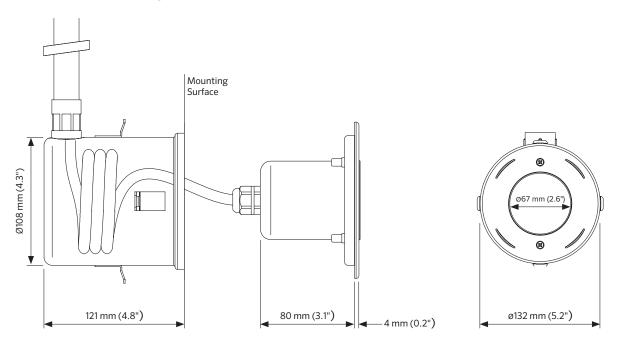
<u> </u>			
Housing	Marine-grade 316 stainless steel with tempered OptiClear glass lens and teflon-coated cover screws		
Installation	Pre-installation niche included		
Aiming Options	Fixed 0° or 15° tilt		
Water Temperature Rating	-40°F to 86°F (-40°C to 30°C)		
Surface Temperature	≤149°F (65°C)		
Weight	3.5 lbs (1.6 kg)		

Certification & Compliance

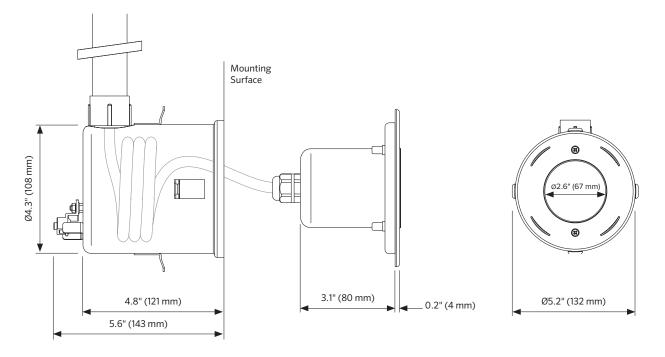
IP Rating	IP68 to 6' (2 m)
IK Rating	IK10
Environment	Swimming pools, spas and fountains
Certifications	ETL, CE, RCM (UL 676:20015 Ed:9)

Dimensions

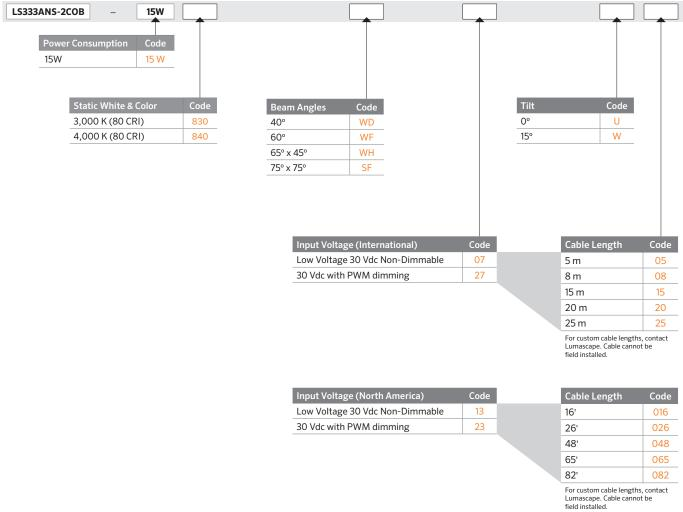
International market configuration



North American market configuration



Specification Matrix



INTERNATIONAL

Maximum Circuit Load

QTY of LS333ANS-2COB per 30 Vdc Power Supplies								
Input Voltage		220-240 Vac, 50 Hz						
Output Voltage		30 Vdc						
PSU Wattage (W)	40	80	100	120	240	320	480	600
LS333ANS-2COB	1	3	4	5	10	13	20	25

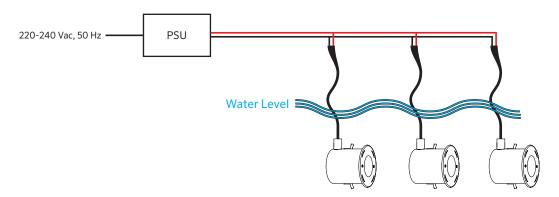
Compatibility with each transformer or power supply is indicated by the value shown in the table above and represents the maximum number of luminaires that may be powered from cach transformer or power supply.

Does not take into consideration, voltage drop or ampacity limits of the branch circuit.

Dimming circuit total wire length must be kept under 328' (100 m).

For assistance, contact Lumascape.

Network Topology - Static Color Non-Dimmable

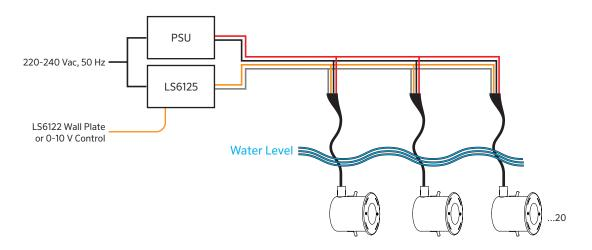


Luminaires per run under the following conditions:

- · All luminaires are controlled together
- 30 Vdc power supply is required
- Power supply is via 2-core cable
- Refer to "Maximum Circuit Load" table for circuit limitations
- · All Connections MUST be made above water level
- Always observe local electrical codes for branch circuit current limitations

INTERNATIONAL

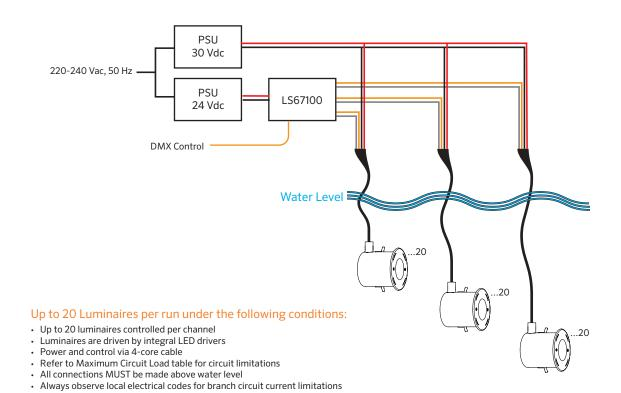
Network Topology - Static Color (0-10 V) Single Channel



Up to 20 Luminaires per run under the following conditions:

- · All luminaires are controlled together
- Up to 20 luminaires controlled per LS6125
- 30 Vdc power supply is required
- Power and control via 4-core cable
- Refer to "Maximum Circuit Load" table for circuit limitations
- · All Connections MUST be made above water level
- Always observe local electrical codes for branch circuit current limitations

Network Topology - Static Color (DMX) 3 Channels



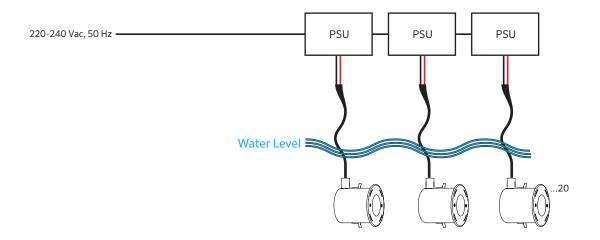
AUSTRALIA

Maximum Circuit Load

QTY of LS333ANS-2COB per 30 Vdc Power Supplies				
Input Voltage	220-240 Vac, 50 Hz			
Output Voltage	30 Vdc			
PSU Wattage (W)	40			
LS333ANS-2COB	1			

Compatibility with each transformer or power supply is indicated by the value shown in the table above and represents the maximum number of luminaires that may be powered from each transformer or power supply. Does not take into consideration, voltage drop or ampacity limits of the branch circuit. Dimning circuit total wire length must be kept under 328' (100 m). For assistance, contact Lumascape.

Network Topology - Static Color Non-Dimmable

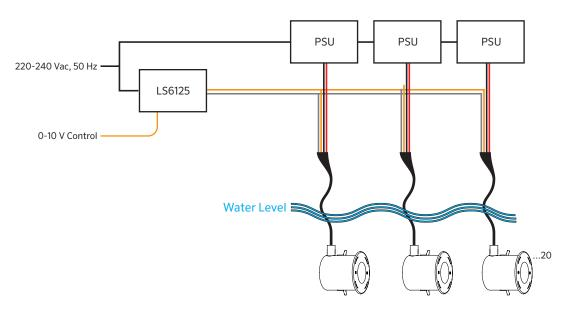


Up to 20 Luminaires per run under the following conditions:

- Individual 30 Vdc power supplies are required
- Power supply is via 2-core cable
- Refer to "Maximum Circuit Load" table for circuit limitations
- Suitable for installation into swimming pools in Australia
- · All Connections MUST be made above water level
- Always observe local electrical codes rules and regulations

AUSTRALIA

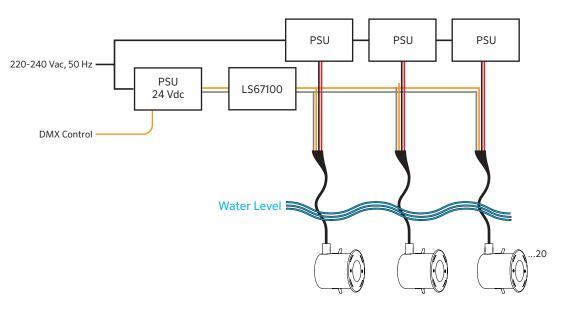
Network Topology - Static Color (0-10 V) Single Channel



Up to 20 Luminaires per run under the following conditions:

- All luminaires are controlled togetherUp to 20 luminaires controlled per LS6125
- Individual 30 Vdc power supplies are required
- · Power and control via 4-core cable
- Refer to "Maximum Circuit Load" table for circuit limitations
- Suitable for installation into swimming pools in Australia
- All Connections MUST be made above water level
- Always observe local electrical codes rules and regulations

Network Topology - Static Color (DMX) 3 Channels



Up to 20 Luminaires per run under the following conditions:

- Luminaires powered through individual power supplies
- Up to 20 luminaires controlled per channel
- Individual 30 Vdc power supplies are required
- Power and control via 4-core cable
- Refer to "Maximum Circuit Load" table for circuit limitations
- Suitable for installation into swimming pools in Australia
- All Connections MUST be made above water level
- · Always observe local electrical codes rules and regulations

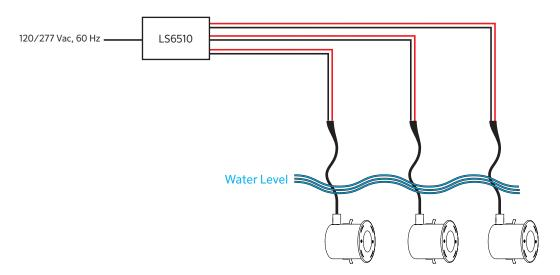
NORTH AMERICA

Maximum Circuit Load

QTY OF LS333ANS-2COB per LS6510-30V240W09DX				
Input Voltage	120/277 Vac, 60 Hz			
Output Voltage	30 Vdc			
LS6510 Wattage	240			
LS333ANS-2COB	10			

Compatibility with each transformer or power supply is indicated by the value shown in the table above and represents the maximum number of luminaires that may be powered from each transformer or power supply. Does not take into consideration, voltage drop or ampacity limits of the branch circuit. Dimming circuit total wire length must be kept under 328' (100 m). For assistance, contact Lumascape.

Network Topology - Static Color Non-Dimmable

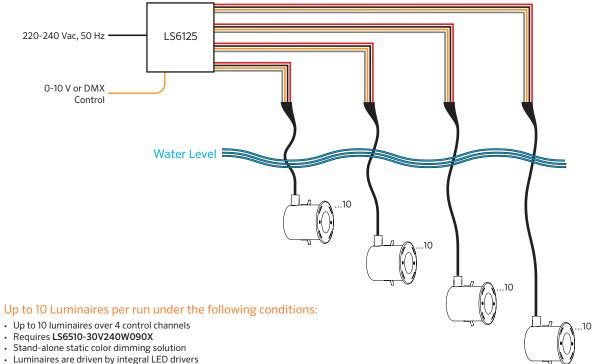


Luminaires per run under the following conditions:

- · All luminaires are controlled together
- Power supply is via 2-core cableRefer to "Maximum Circuit Load" table for circuit limitations
- · All Connections MUST be made above water level
- Always observe local electrical codes rules and regulations

NORTH AMERICA

Network Topology - Static Color (0-10 V or DMX) 4 Channels



- Power and control via 4-core cable
- Refer to "Maximum Circuit Load" table for circuit limitations
- · All Connections MUST be made above water level
- · Always observe local electrical codes for branch circuit current limitations

Luminaire Wire Colors & Designations

Single Color Dimmable



Single Color Non-Dimmable

Designation	Color
Positive	White or Red
Negative	Black

