



A compact, adjustable, direct or indirect accent used for grazing walls or other accent illumination tasks. The luminaire is constructed from 316 marine-grade stainless steel with ElectroPolishPlus™ surface treatment, to provide long-life, even in coastal environments. This luminaire is ideal for use in modern architectural designs, and features Lumascape's d5 driver technology for advanced dimming and control options.



Performance

Static White & Color ¹	Lumen Output (lm)	Efficacy (lm/W)	Peak Intensity (cd)	
2,700 K (80 CRI)	-	_		
3,000 K (80 CRI)	_	_	-	
4,000 K (80 CRI)	322	92	3,700	
Blue	_	_	_	

 $^{^{\}rm 1}\,\text{Static}$ white lumen output values are based on 3 W luminaire with 14° lens

14°, 25°, 30°, 40°
17,23,30,40

Electrical

LED Power	3 W	
Power Consumption	3.6 W	
Input Voltage	Low Voltage Line Voltage	24 Vdc 110-240 Vac, 50/60 Hz

Control

Protocols	PWM (0-10 V to PWM, DMX to PWM and DALI to PWM converters available)

Physical

Housing	Marine-grade 316 stainless steel		
Installation	Wall mount		
Ambient Operating Temperature	-14 °F to 104 °F (-10 °C to 40 °C)		
Surface Temperature	e ≤149 °F (65 °C) HumanTouch ™ compliant		

Certification & Compliance

IP Rating	IP65
Certifications	CE, RCM



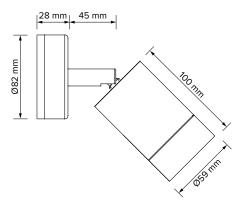




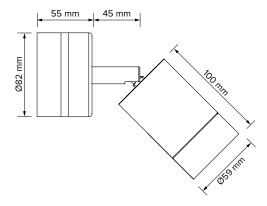


Dimensions

Low Voltage

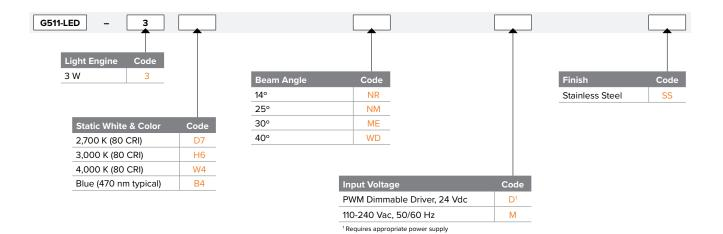


Line Voltage



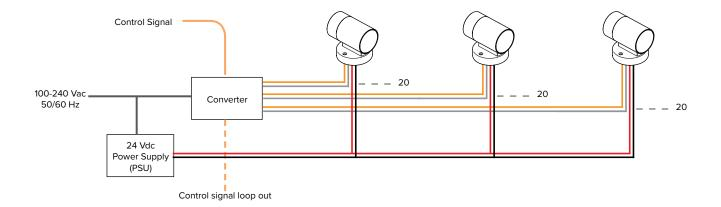


Specification Matrix





Network Topology – Static Color (DMX/DALI)



Up to 20 luminaires per run under the following conditions:

- Up to three (3) individually addressed dimmable channels
- Up to 20 luminaires per dimmable channel
- Luminaires driven by integral LED drivers
- · Luminaires powered through individual power supplies or
- Luminaires powered through LS67100 PWM controller only (up to 100W total)
- Refer to 'Maximum Circuit Load' table for circuit limitations
- · Always observe local electrical codes for branch circuit current limitations

Control Protocols

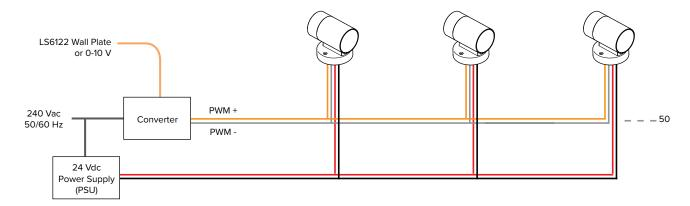


For DMX control signal, use LS67100 DMX to PWM converter



For DALI control signal, use LSLED-RGBDIM-DALI converter

Network Topology - Static Color (0-10 V)



Note:

Reversed dimming signal polarity connection at the LS6125-2 is correct. Observe polarity connections in all other locations.

Up to 50 luminaires per run under the following conditions:

- Stand-alone static color-dimming solution
- Up to 50 luminaires per dimmable channel
- Luminaires driven by integral LED drivers using LS6122 wall plate option
- Luminaires powered through individual or shared power supplies
- Refer to 'Maximum Circuit Load' table for circuit limitations
- · Always observe local electrical codes for branch circuit current limitations

Control Protocols



For 0-10 V control signal, use LS6125-2 0-10 V to PWM converter

Maximum Circuit Load

	LSLED40W	LSLED120W	LSLED240W	LSLED320W	LSLED480W	LSLED600W
Output Voltage	24 Vdc	24 Vdc	24 Vdc	24 Vdc	24 Vdc	24 Vdc
Wattage	40 W	120 W	240 W	320 W	480 W	600 W
G511-LED, 3 W	7	22	45	60	90	113

